

## Detection of Gravitational Waves with LIGO, VIRGO, ...

#### On the Occasion of the Inauguration of LIGO LIGO Livingston Obs

11 Novembe

Albert Lazzarini LIGO Laboratory California Institute of Technology Pasadena, California 91125

LIGO-G990127-08-M



# Ultimate Goals for the Detection of Gravitational Waves

- Tests of Relativity
  - Black holes & strong-field gravity (ringdown of excited BH)
  - Spin character of the radiation field (polarization of radiation from CW sources)
  - Wave propagation speed (delays in arrival time of bursts)
- Gravitational Wave Astronomy
  - Compact binary inspirals
  - Gravitational waves and gamma ray burst associations
  - Black hole formation
  - Supernovae in our galaxy
  - Newly formed neutron stars spin down in the first year
  - Pulsars and rapidly rotating neutron stars
  - LMXBs
  - Stochastic background



- Galileo Galilei, 1610
  - Improves on Lipperhey's opera glass to make a 9x telescope --
    - ! discovers Gallilean moons of Jupiter
- Karl Jansky, 1933
  - Builds directional radio antenna to study RF interference in trans-Atlantic telephone communications -
    - discovers radio emissions from our galaxy
- Penzias & Wilson, 1963
  - Investigate excess microwave receiver noise in satellite communications antenna --
    - ! observe cosmic microwave background
- Klebesadel & Olson, 1969
  - Study Vela satellite data for evidence of clandestine nuclear tests by Soviet Union
    - ! discover γ-ray burst of non-terrestrial origin


• ...

LIGO-G990102-00-E




#### • Galileo Galilei, 1610

 Improves on an invention by Hans Lipperhey to build a 9X telescope
 Discovers the "Gallilean" moons of Jupiter





http://es.rice.edu:80/ES/humsoc/Galileo//




http://photojournal.jpl.nasa.gov

LIGO-G990102-00-E




- Karl Janksy, 1933
  - Builds a radio antenna array to study interference in transatlantic telecommunications
    - ! Discovers radio emissions from the galactic center









//http://rsd-www.nrl.navy.mil/7213/lazio/GC/

LIGO-G990102-00-E



- Penzias & Wilson, 1963
  - Track down excess antenna noise
    - *! Observe the cosmic microwave background radiation (CMBR)*

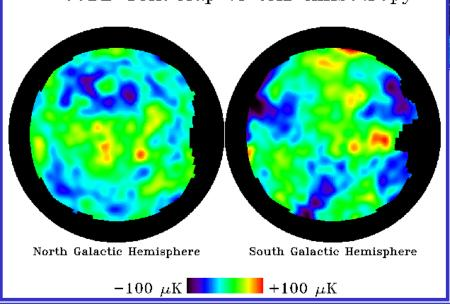
http://www.gsfc.nasa.gov/astro/cobe/cobe\_home.html

COBE-DMR Map of CMB Anisotropy



http://www.lucent.com/museum/1964bang.html

LIGO-G990102-00-E



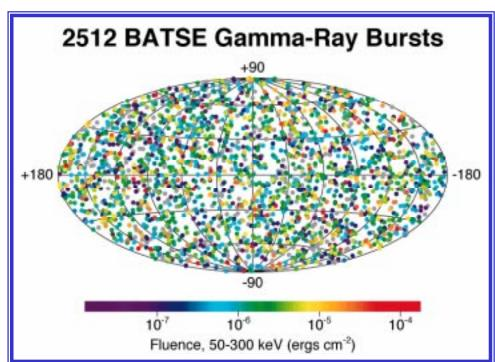


- Klebesadel, Strong & Olsen (LANL), 1969
  - Review of Vela 5 satellite data from 1967.07.02 shows a  $\gamma$  event of non-terrestrial origin

LIGO LABORATORY CALTECH

! Discover γ-ray bursts (GRBs), X-ray sources



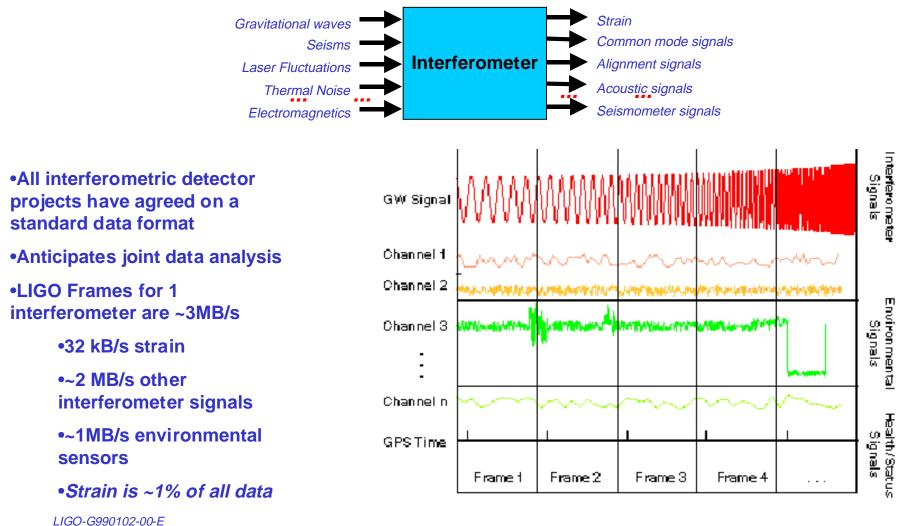


http://science.msfc.nasa.gov/newhome/headlines/ast19sep97\_2.htm LIGO-G990102-00-E

http://www.batse.com/

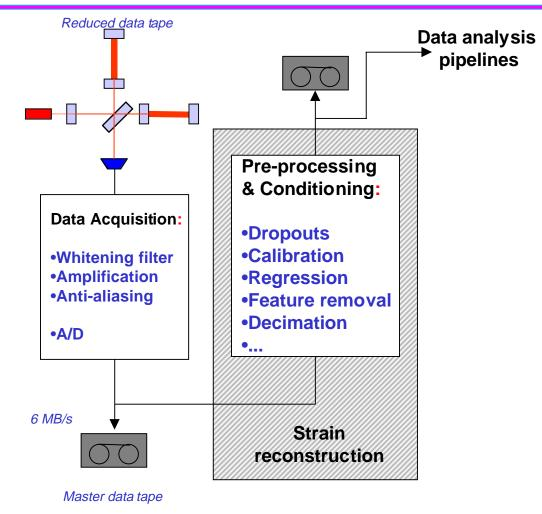


#### Interferometer Data Channels





#### **Data Flow: Pre-processing**

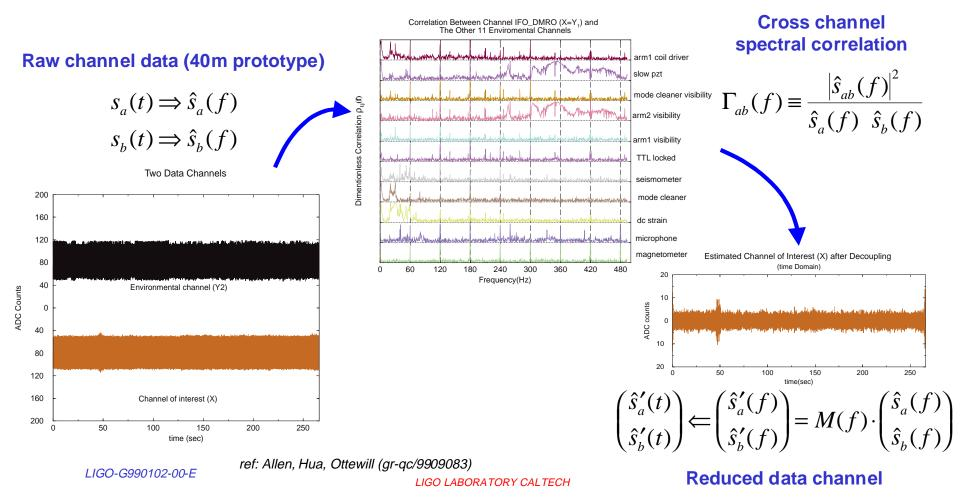


**Template Loop** 



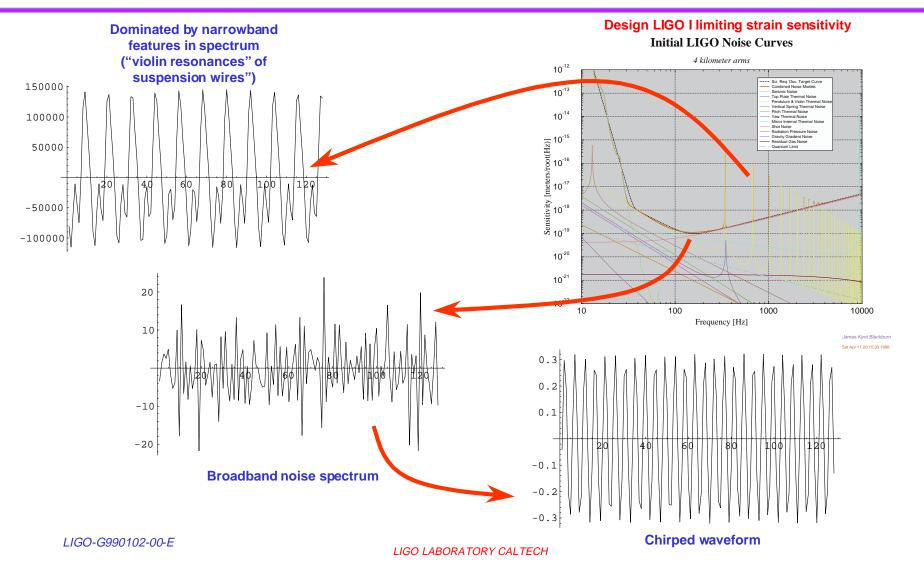
# Data Pre-processing: removing instrumental effects

 Cross channel regression will be used to improve signal to noise ratios when possible (need adequate SNR)



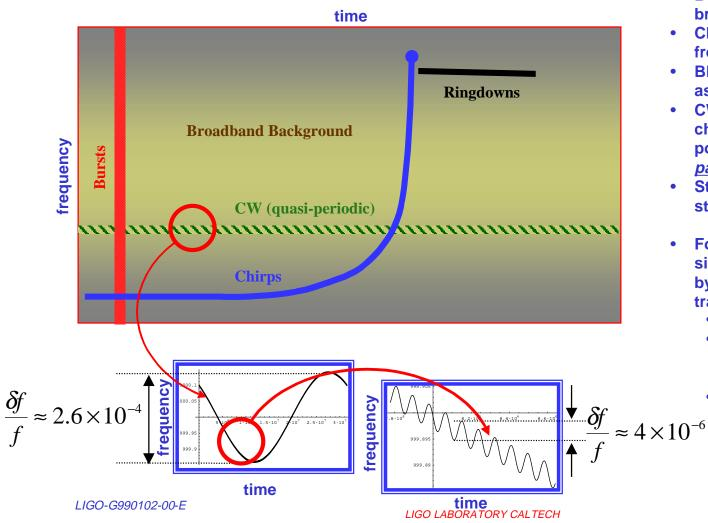


#### Interferometer Strain Signal (Simulated)





### **Frequency-Time Characteristics of GW Sources**




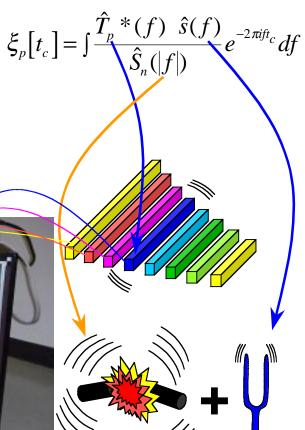
- Bursts are short duration, broadband events
- Chirps explore the greatest timefrequency area
- BH Ringdowns expected to be associated with chirps
- CW sources have FM characteristics which depend on position on the sky (*and source parameters*)
- Stochastic background is stationary and broadband
- For each source, the optimal signal to noise ratio is obtained by integrating signal <u>along</u> the trajectory
  - •If SNR >> 1, kernel  $\propto$  |signal|^2
  - •If SNR  $\leq 1$ , kernel  $\propto$ 
    - |template\* signal| or |signal<sub>i</sub>\* signal<sub>k</sub>|
  - •Optimal filter:
    - kernel ∝ 1/(noise power)



# **Optimal Wiener Filtering**

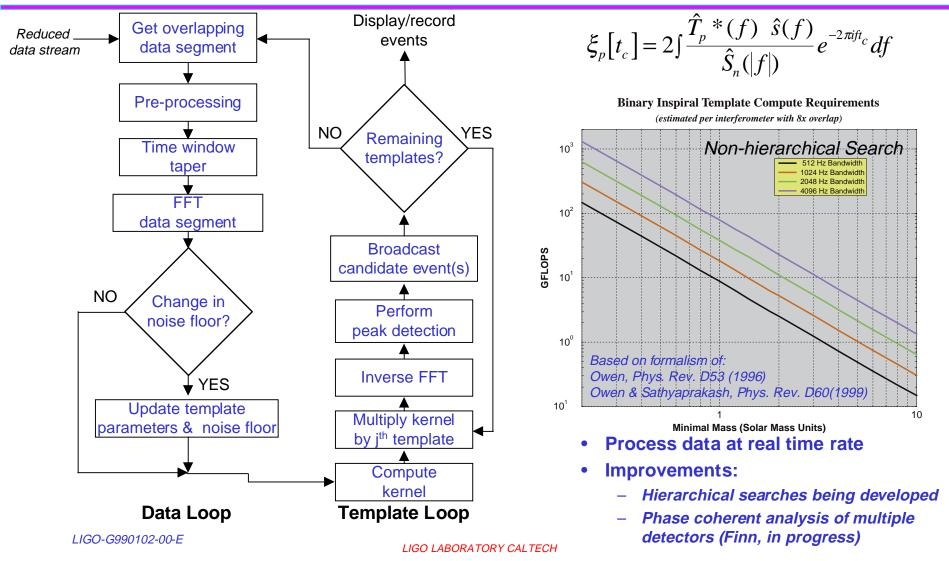
- Matched filtering (optimal) looks for best overlap between a signal and a set of expected (template) signals in the presence of the instrument noise -- correlation filter
- Replace the data time series with an SNR time series
- Look for excess SNR to flag possible detection





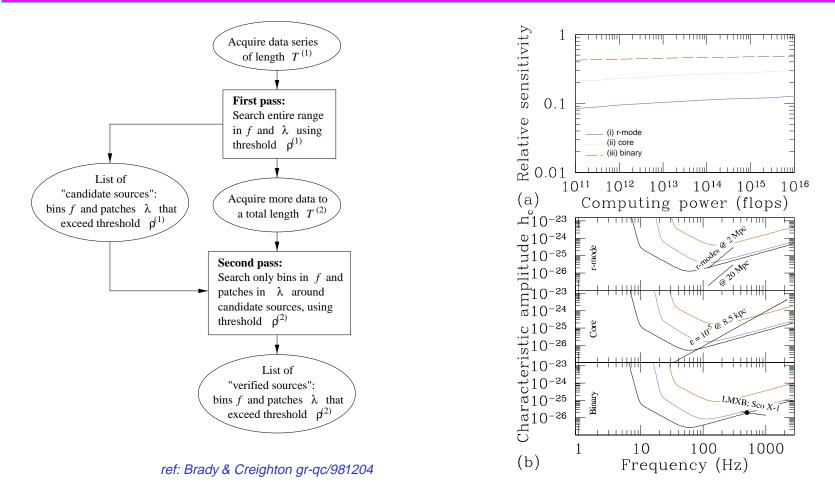


# Compact Binary Inspirals Data Analysis Flow





# CW Sources Hierarchical (Constrained) Search





# Search Approaches for Other GW Sources

- Burst events (unmodeled)
  - Cross correlate detector outputs
    over narrow time window
  - Look for excess power
  - Use environmental vetoes
  - Look for few parametric templates (e.g., wavelets)
  - CPU: Workstation(s)

#### Stochastic background search

- Correlate & integrate signals from pairs of interferometers
- Look for excess power in band consistent with baseline separation
- CPU: Workstation(s)

$$S(t) = \iint_{0}^{T_{B}} dt' dt'' s_{1}(t-t')Q(t''-t')s_{2}(t-t'')$$
$$Q(\tau) = \int df \ e^{-2\pi i f \tau} \frac{\hat{h}_{B,1}^{*}(f)\hat{h}_{B,2}(f)}{S_{1}(|f|)S_{2}(|f|)}$$

ref: Finn, Mohanty, Romano gr-qc/9903101

$$S_{(\alpha)} = T_{\text{int}} \int_{f_{\text{min}}}^{f_{\text{max}}} \frac{\hat{s}_1^*(f)\hat{s}_2(f)\Omega_{GW}^{(\alpha)}(|f|)\gamma(|f|)}{f^3 S_1(|f|)S_2(|f|)} df$$

ref: Michelson, 1987 Christensen, 1992 Flannigan, 1993 Allen & Romano gr-qc/9710117



# Joint Data Analysis Among GW projects From detection to validation

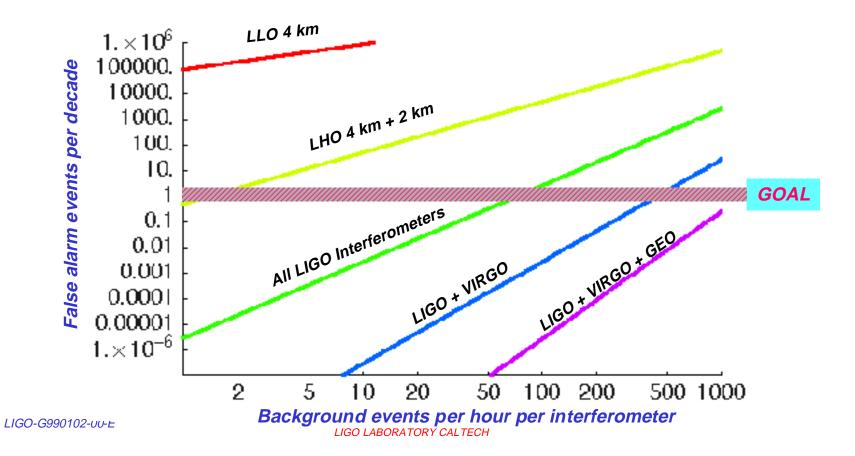
- For a *putative* detection:
  - Environmental, instrumental vetoes?
  - $(\Delta t_i, \Delta \Omega_i)$ : Seen by all detectors within consistent (time, position) windows?
  - $\Delta h_i$ : Is the amplitude of the signal consistent among detectors\*?
  - $\Delta \alpha_i$ : Are the deduced model parameters consistent?
- Follow up analyses
  - Independent
  - Coherent multi-detector analysis -
  - maximum likelihood over all detectors:  $\{t,\Omega,h,\alpha\}$
- $h_i \rightarrow \bar{h}$  $\ln \Lambda(h_i, \theta_i) \to \ln \Lambda(\overset{\scriptscriptstyle \perp}{h}, \overset{\scriptscriptstyle \perp}{\theta})$
- Discrepancies should be explainable, e.g.:  $\sigma_i^2 \rightarrow C_{kl} \equiv \langle \vec{n}_k \otimes \vec{n}_l \rangle$ 
  - Not on line
  - Below noise floor
  - \*Different polarization sensitivity, etc.



### Coincidence windows among detectors

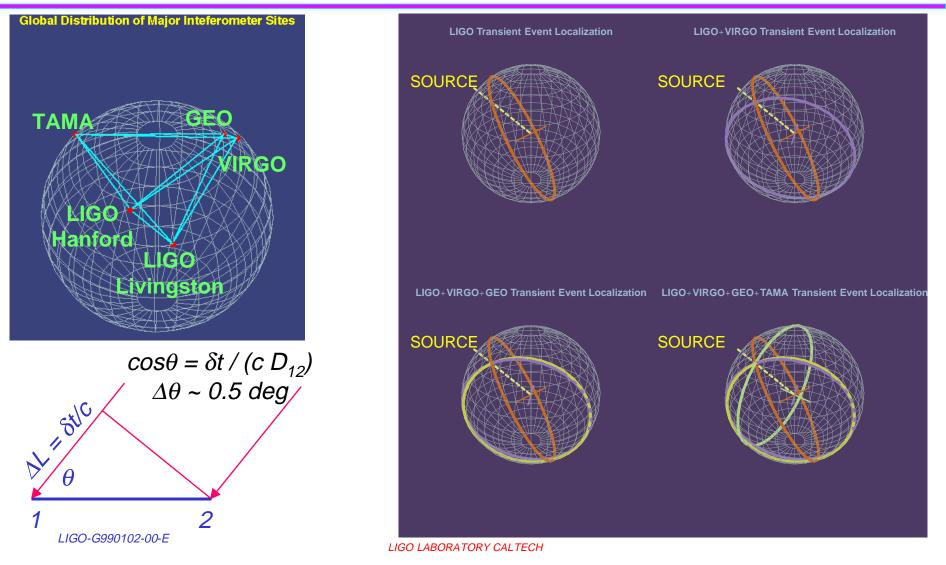
#### • Rejection of statistically <u>uncorrelated</u> random events

• Coincidence window duration determine by baselines





# **Event Localization With An Array of GW Interferometers**





# Joint Data Analysis Among GW projects

- Protocols being put in place by GWIC (Gravitational Wave International Committee)
  - Commonality of data
    - Formats
    - Reduced data sets
  - Standards for software, validation techniques
  - Techniques to combine data from the elements of a <u>network</u> for different types of searches
    - Event lists (first pass)
    - Phase coherent processing (second pass)
  - Shared computational facilities, resources
  - Concepts for a common publication policy
  - Concepts for establishing an astronomical alert



#### • LIGO, VIRGO, GEO, TAMA ... ca. 2003+

 4000m, 3000m, 2000m, 600m, 300m interferometers built to detect gravitational waves from compact objects



LIGO-G990102-00-E