

Inspiral Hardware Injections

Steve Fairhurst
University of Wisconsin-Milwaukee

Inspiral Working Group
LIGO Scientific Collaboration

LIGO-G030618-00-Z



S2 Hardware Injections

- Set of 18 inspiral events injected at various times throughout S2, masses from 1.0, 1.0 to 10, 20 M_{SUN}, distances from 15 to 500 kpc.
- Focus here on March 25 injections (2 sets), 1.4, 1.4 and 1.0, 1.0 solar mass inspirals.

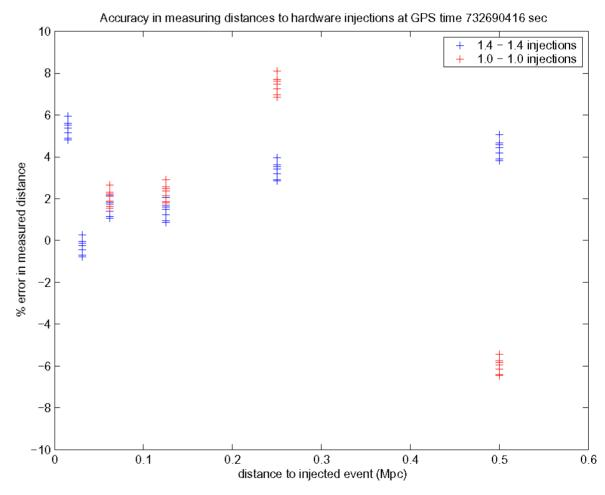
Results

- » Inspiral pipeline produces triggers in all 3 interferometers.
- » Triggers detected at expected time; time agrees (to one sample point) for all 3 instruments.
- » Measured distances are within 25% of injected distances.



Distance Measurements – L1

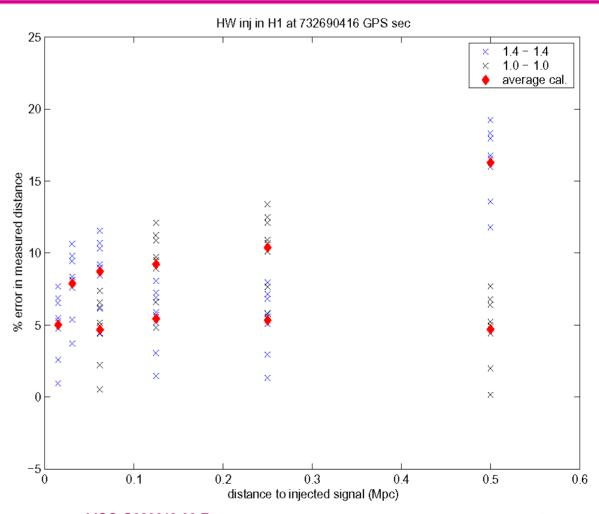
- Distances in L1 accurate to within 10%.
- Changing calibration time within data chunk has little effect on distances.





Distance Measurements – H1

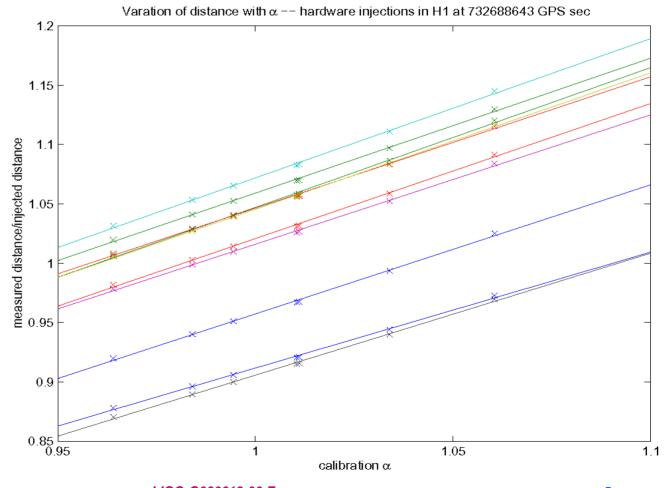
- Distances accurate within 25%.
- Large variation from changing calibration time within chunk.
- Best results by averaging calibration over data chunk.





Variation of distance with a

 Distance varies linearly with a, as expected.

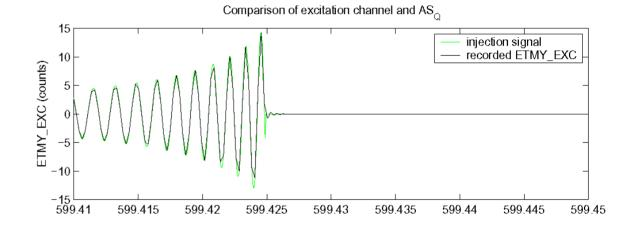


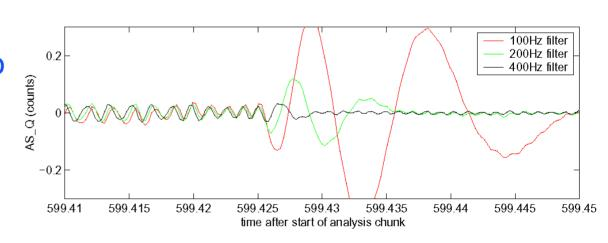
3/19/2003 **LIGO-G030618-00-Z** 5



Ending the Injection

- Recorded
 excitation in
 agreement with
 expectation.
- Sudden end of injection leads to low frequency excitation of AS_Q.

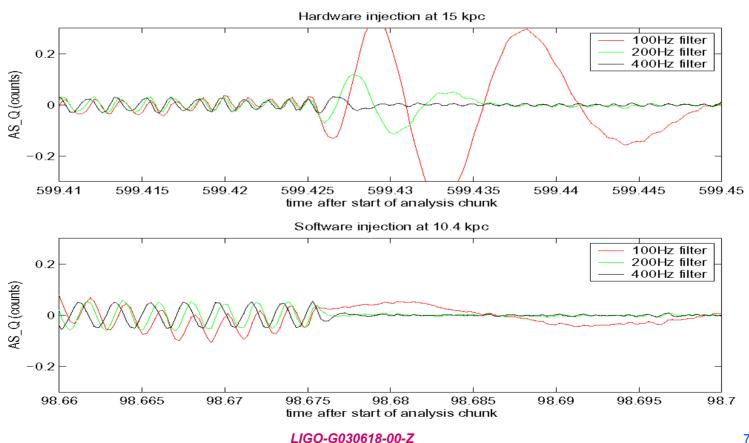






AS Q excitations

Excitation not seen in software injections.



3/19/2003 7



Plans for S3

- Inject signals at distances more appropriate to improved sensitivities. Distances between 100 kpc and 3 Mpc.
- Use more accurate actuation function, provided by calibration team.
- End injections more smoothly to eliminate excitation of AS Q at end of injection.

3/19/2003 **LIGO-G030618-00-Z** 8