



Compact Binaries as Sources for Ground-Based Gravitational-Wave Detectors

Ilya Mandel Patrick Brady, Gabriela Gonzalez, Vicky Kalogera, Richard O'Shaughnessy, Alan Weinstein with thanks to members of the CBC group of the LVC for feedback

LIGO-G0900506-v4

Amaldi8, New York City



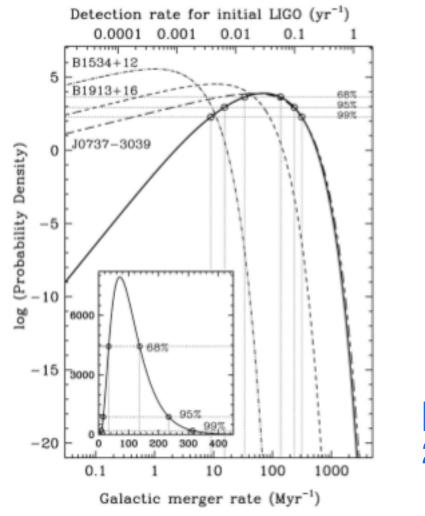


- All astrophysical rates estimates depend on limited observations and/or models with many ill-understood parameters, and are still significantly uncertain at present
- Ground-based interferometric detectors (LIGO, Virgo, GEO 600, AIGO, LCGT) are sensitive @ tens/hundreds
 Hz: ideal for detecting NS-NS, NS-BH, BH-BH binaries
- Rates predictions from:
 - » extrapolation from observed sample of compact binaries
 - » isolated binary-evolution simulations
 - » dynamical formation models
 - » intermediate-mass-black holes ?
- Instrument sensitivity and conversion to detection rates

LIGO Observed NS binaries 1

- Best NS-NS merger-rate estimates come from observed Galactic binary pulsars
- Small-number statistics: out of eight binary pulsars, only four systems should merge in a Hubble time under radiation reaction; are these representative?
- Selection effects unclear, particularly pulsar luminosity distribution (could change rates by a factor of ~10)
- Uncertainties in age of pulsar, beaming factor, etc.
- [Phinney 1991; Narayan et al. 1991; Kim et al. 2003, 2006; Kalogera et al., 2004]

LIGO Observed NS Binaries 2



[Kalogera et al., 2006]

Amaldi8, New York City

Population synthesis 1



- No observed NS-BH or BH-BH binaries
- Predictions based on population-synthesis models for isolated binary evolution
- Thirty poorly constrained parameters, including seven important ones (e.g., winds, birth kicks)
- Constraints from observations (binary pulsars, supernovae, etc.)
- Complicated simulations with StarTrack (Belczynski et al.) or similar codes, average over models that satisfy constraints
- [O'Shaughnessy et al., 2005, 2008]

LIGO

-8

0.7

0.6

0.5

0.4

0.3

0.2

0.1

0.7

0.6

0.5

0.4

0.3

0.2

0.1

-8.

-7.

dN/dlog(R)

dN/dlog(R)

-7.

Population Synthesis 2 LS



log(R yr)

-5.

-4

-6.

log(R yr)

-6.

-5.

-4.

-3.

0.6

0.5

0.4

0.3

0.2

0.1

0.

0.6

0.5

0.4

0.3

0.2

0.1

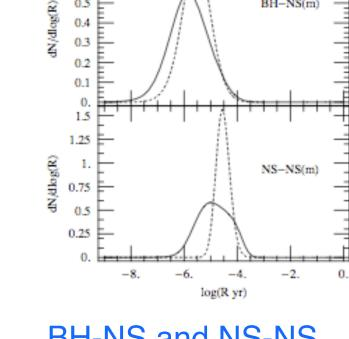
0

-3.



[O'Shaughnessy et al., 2008]

Amaldi8, New York City



-8.

0.7

0.6

0.5

-6.

-4.

-2.

BH-NS(m)

0.7

0.6

0.5

0.4

0.3

0.2

0.1

1.5

1.25

1.

0.75

0.5

0.25

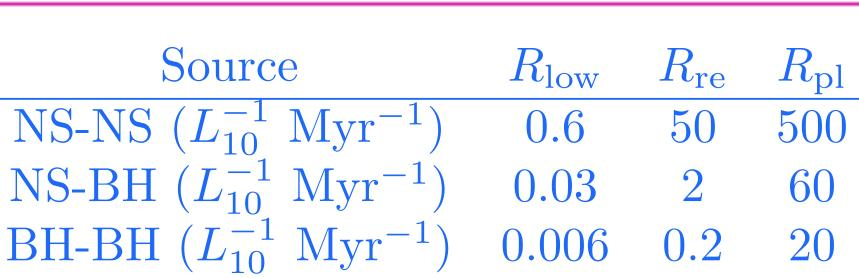
6

LIGO Dynamical Formation



- BH-BH mergers in dense black-hole subclusters of globular clusters
 - » [O'Leary, O'Shaughnessy, Rasio 2007]
 - » Predicted rates 10⁻⁴ to 1 per Mpc³ per Myr
 - » Plausible optimistic values could yield 0.5 events/year for Initial LIGO
- BH-BH scattering in galactic nuclei with a density cusp caused by a massive black hole (MBH)
 - » [O'Leary, Kocsis, Loeb, 2008]
 - » Based on a number of optimistic assumptions
 - » Predicted detection rates of 1 to 1000 per year for Advanced LIGO
- BH-BH mergers in nuclei of small galaxies without an MBH
 - » [Miller and Lauburg, 2008]
 - » Predicted rates of a few X 0.1 per Myr per galaxy
 - » Tens of detections per year with Advanced LIGO



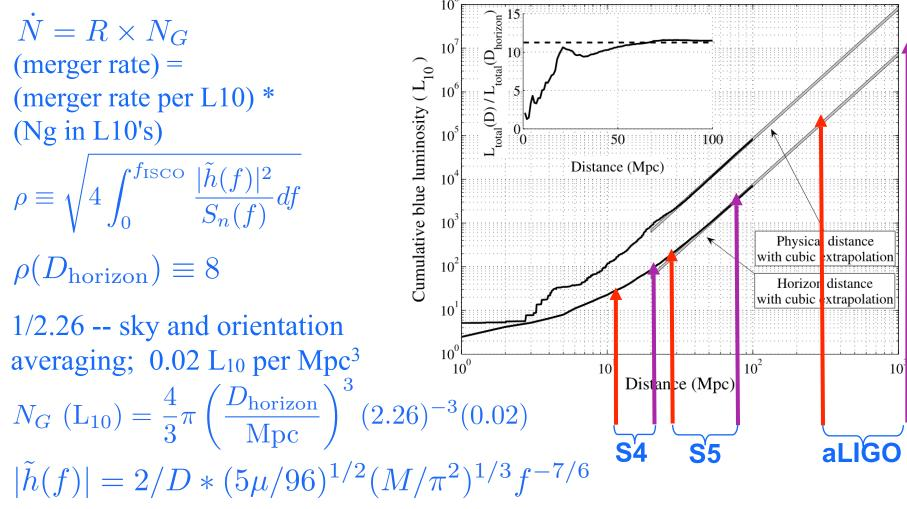


Rates per Galaxy

- In simplest models, coalescence rates are proportional to stellar-birth rates in nearby spiral galaxies, so we quote rates in units of L₁₀ (blue-light luminosity of 10¹⁰ Suns)
- However, this does not properly account for delay of coalescence relative to star formation (esp. elliptical galaxies)

LIGO

LIGO sensitivity [Kopparapu et al., 2008]



June 24, 2009

Amaldi8, New York City

Detection Rates



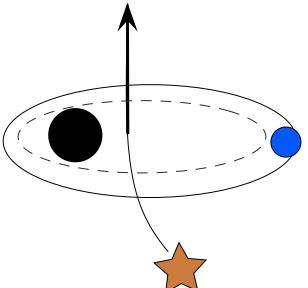
IFO	Source	$\dot{N}_{ m low}$	$\dot{N}_{ m re}$	$\dot{N}_{ m pl}$
		yr^{-1}	yr^{-1}	yr^{-1}
Initial	NS-NS	2×10^{-4}	0.02	0.2
	NS-BH	9×10^{-5}	0.006	0.2
	BH-BH	2×10^{-4}	0.009	0.7
Advanced	NS-NS	0.4	40	400
	NS-BH	0.2	10	300
	BH-BH	0.5	20	1000

LIGO





 Intermediate-mass-ratio inspirals into IMBHs: a few per year with Advanced LIGO? [IM, Brown, Gair, Miller, 2008]



 IMBH-IMBH mergers in globular clusters: 0.1 to 1 per year with Advanced LIGO? [Fregeau, Larson, Miller, O'Shaughnessy, Rasio, 2006]



- Why do we care?
- Rates predictions can help to determine which searches we should focus resources on, and to decide what detector configurations should be selected
- Observed rates can be compared with models to determine important astrophysical parameters (see next talk by Richard O'Shaughnessy for one aspect of this)
- As detector sensitivity improves, even upper limits can be useful in constraining model space and, thus, parameter space for birth kicks, common-envelope efficiency, winds, etc.

LIGO